# ELEVÍA VNA TRUCKS

1.1 - 2.0 tonnes

# BIG PERFORMANCE... IN SMALL SPACES

A true VNA specialist, the ELEViA series is optimised for easy order picking and pallet handling in narrow aisle spaces.

### **SPECIFICATIONS**

VNT11 VNT15 VNT12 VNT15XL\* VNT13 VNT20\*



# VNT11-20(XL) Series





## ELEVÍA VNT11-20(XL) Series

### **VNA TRUCKS**

1.1 - 2.0 tonnes





With intuitive controls, an ergonomic. spacious cabin and excellent visibility. ELEVIA is an operator's dream. Modular design and engineering.

Each model in the range is fully optimised for a specific type of application, making for a comprehansive and versitile selection of trucks. The 1.1-1.3-tonne models are available with 48v or 80v electrical systems, while larger models are 80v only.

#### DRIVE

Adjustable load wheel height allows a single wheel - rather than all wheels to be changed if damaged.

#### FRAME AND BODY

- Optimised body design resulting in less load, less wear, less energy consumption and higher performance.
- Guide rollers in front of load wheels to ensure optimal guidance and prevent damage to the load wheels
- Easy access to battery for quick changes
- Short truck length ideal for small transfer aisles.

#### MAST AND FORK ASSEMBLY

- Duplex mast available for all lifting heights for added stability, lower energy consumption, and higher lifting
- Highly optimised mast using the FEM method the achieve the ideal stability and weight.
- High visibility mast affording the operator excellent forward vision.

#### **BRAKES**

Low centre of gravity and low vehicle weight mean no need for a load wheel brake and fewer parts to service.

### **ELECTRICAL AND CONTROL SYSTEMS**

- Separate valve to regulate cabin lifting for lower energy consumption and fewer parts to replace compared to an 'energy recovery' system.
- Fast error analysis without a computer thanks to LEDs on the stateof-the-art microcontrollers
- In-depth diagnostics available via GSM-connection / computer connection by USB (or optional CANbus connection).

### **OPERATOR COMPARTMENT AND** CONTROLS

- Spacious operator cabin with plenty of leg room to suit operators of all
- Narrow rail at the front of cabin makes order picking easy
- Tilting side gates (option) help with order picking as operator can reach up to 20cm further into the shelf
- Five different control panels available allowing your operators to have a familiar setup
- Control panel can be placed for standing or sitting operation for optimal ergonomics during a shift
- Velour-covered cabin walls and thick cushioned floor make for a more comfortable envronment for operators

- Overhead guard has 4 LED spotlights and compartment for emergency rope for added safety
- Choice of seats with features including air-cushioning, adjustable lumbar support, downward-folding cushion and standing operator back support.
- Tilting console as an option can be swivelled left or right for easier front access and order picking
- Clear graphics display makes key information easy to read

#### **OTHER FEATURES**

- Can be lowered and driven at a height of 2400mm for convenient transportation.
- Can be equipped with telescopic fork





## There is more information on ELEViA on mitforklift.com For more extensive information please visit our website mitforklift.com

mft2.eu/elevia

\* NVT15XL and NVT20 models are available on request for specific applications, 19 metre lift height is only possible with NVT15XL

### **VDI - PERFORMANCE & DIMENSIONS**

	CHARACTERISTICS						
1.1	Manufacturer			Mitsubishi Forklift Trucks	Mitsubishi Forklift Trucks	Mitsubishi Forklift Trucks	Mitsubishi Forklift Trucks
1.2	Manufacturer's model designation			VNT11	VNT12	VNT13	VNT14
1.3	Power source			Battery	Battery	Battery	Battery
1.4	Operator type			Standing / Seated	Standing / Seated	Standing / Seated	Standing / Seated
1.5	Load capacity	Q	kg	1100	1200	1300	1350
1.6	Load center distance	С	mm	600	600	600	600
	Load distance, axle to fork face	x /x1	mm	355 / 255	355 / 255	355 / 255	365 / 255
1.9	Wheelbase	у	mm	1780	1845	1910	1880
	WEIGHT						
2.1	Truck weight, without load / including battery (simple x mast, lowest lift height)		kg	4900 - 5600	4950 - 5800	5050 - 5900	5800 - 6900
2.2	Axle loading with ma x imum load, front / rear (simple x mast, lowest lift height)		kg	1600/4400; 1850/4850	1650/4500; 1900/5100	1700/4650; 2000/5200	1800/5300; 2050/6150
2.3	Axle loading without load, front / rear (simple x mast, lowest lift height)		kg	2100/2800; 2400/3200	2150/2800; 2450/3350	2250/2800; 2550/3350	2400/3400; 2700/4200
	WHEELS, DRIVE TRAIN						
3.1	Tyres: PT = Power Thane, Vul = Vulkollan, P = Polyurethane, N = Nylon, R = Rubber drive / load side			Р	Р	Р	Р
3.2	Tyre dimensions, drive side		mm	343 / 140	343 / 140	343 / 140	343 / 140
3.3	Tyre dimensions, load side		mm	343 / 140	343 / 140	343 / 140	377 / 178
3.5	Number of wheels, load / drive side (x = driven)			2 / 1 x	2 / 1 x	2 / 1 x	2 / 1 x
	DIMENSIONS						
4.2a	Height with mast lowered	h1	mm	See table	See table	See table	See table
4.4	Lift height	h3G+h13	mm	See table	See table	See table	See table
4.5	Height with mast extended	h4	mm	See table	See table	See table	See table
4.7	Height to top of overhead guard	h6	mm	See table	See table	See table	See table
4.8	Seat- or stand height	h7	mm	See table	See table	See table	See table
4.11	Supplementary lift	h9	mm	1900	1900	1900	1900
4.14a	Platform height, raised	h12	mm	See table	See table	See table	See table
4.14b	Picking height		mm	h12 + 1600	h12 + 1600	h12 + 1600	h12 + 1600
4.15	Fork height, fully lowered	h13	mm	90	90	90	90
4.19a	Overall length with fork carrier width 850 mm	l1	mm	3275 - 3365 - 3465	3335 - 3425 - 3525	3400 - 3490 - 3590	3375 - 3465 - 3565
4.19b	Overall length with fork carrier width 580 mm	l1	mm	3140 - 3230 - 3330	3200 - 3290 - 3390	3265 - 3355 - 3455	3240 - 3330 - 3430
	Support boom length (standard)	M1S	mm	460 - 550 - 650	460 - 550 - 650	460 - 550 - 650	460 - 550 - 650
4.21	Overall width (steps 50 mm)	b1	mm	1000 - 1700	1200 - 1700	1200 - 1700	1200 - 1700
4.22a	Fork dimensions (thickness, width)	s/e	mm	40 / 120	40 / 120	40 / 120	40 / 120
4.22b	Fork dimensions (lenght)	l	mm	800 - 1300	800 - 1300	800 - 1300	800 - 1300
4.25	Width across forks (fork carrier width 580/850 mm)	b5	mm	530 / 505 - 795	530 / 505 - 795	530 / 505 - 795	530 / 505 - 795
4.32	Ground clearance at center of wheelbase, (forks lowered)	m2	mm	40	40	40	40
4.33a	Working aisle width (Ast) with 1000 x 1200 mm pallets, load crosswise	Ast	mm	See table	See table	See table	See table
4.34a	Working aisle width (Ast) with 800 x 1200 mm pallets, load lengthwise	Ast	mm	See table	See table	See table	See table
4.35	Turning radius	Wa	mm	2080	2145	2210	2170
	PERFORMANCE						
5.1	Travel speed, with / without load		km/h	12.0 / 12.0	12.0 / 12.0	12.0 / 12.0	12.0 / 12.0
5.2	Lifting speed, with / without load		m/s	0.32 / 0.40 1)	0.31 / 0.40 1)	0.52 / 0.56 1)	0.49 / 0.52 1)
5.3	Lowering speed, with / without load		m/s	0.45 / 0.45	0.45 / 0.45	0.45 / 0.45	0.45 / 0.45
5.4	Reach speed laden/unladen (adjustable)		m/s	up to 0.45	up to 0.45	up to 0.45	up to 0.45
5.10	Service brakes (mechanical / hydraulic / electric / pneumatic)			Electric	Electric	Electric	Electric
	ELECTRIC MOTORS						
6.1	Drive motor		kW	5.0	5.0	7.0	7.0
6.2	Lift motor		kW	12.5 1)	12.5 1)	21.0 1)	21.0 1)
6.4	Battery voltage/capacity at 5-hour discharge		V/Ah	48 / 775 2) 3)	48 / 930 2) 3)	80 / 620 <sup>3)</sup>	80 / 465 3)
6.5	Battery weight		kg	1118	1309	1558	1238
	MISCELLANEOUS						
8.1	Type of drive control			Stepless	Stepless	Stepless	Stepless

)	Highe	er lift	speeds	on	request
---	-------	---------	--------	----	---------

<sup>2)</sup> Also available in 80 volt



### **VNT11-14 Series VNA TRUCKS**

■ 1.1 – 1.4 tonnes



VNT14

<sup>3)</sup> Other capacities on request

### **VDI - PERFORMANCE & DIMENSIONS**

	CHADACTERICTICS					
4.4	CHARACTERISTICS Manufacturer			Mitaubiahi Fauldift Tuuska	Mitsubishi Forklift Trucks	Mitaukiaki Fauklift Tuuska
1.1				VNT15	VNT15XL	VNT20
1.2	Manufacturer's model designation Power source			Battery	Battery	Battery
1.3	Operator type			Standing / Seated	Standing / Seated	Standing / Seated
1.4	, ,,	Q	ka	1500	1500	2000
1.5	Load capacity	c	kg	1200	1200	600
1.6	Load center distance Load distance, axle to fork face	x /x1	mm	360 / 270	360 / 270	360 / 270
1.0	Wheelbase		mm	2140	2140	2140
1.9	WEIGHT	У	mm	2140	2140	2140
2.1	Truck weight, without load / including battery (simple x mast, lowest lift height)		kg	7100 - 8700	8900 - 9400	7400 - 8900
2.2	Axle loading with ma x imum load, front / rear (simple x mast, lowest lift height)		kg		3000/7400; 3100/7800	
2.3	Axle loading without load, front / rear (simple x mast, lowest lift height)		kg		3500/5400; 3700/5700	
2.5	WHEELS, DRIVE TRAIN		'\g	270074200, 000070100	000070100707070707	0000/4400, 0400/0400
3.1	Tyres: PT = Power Thane, Vul = Vulkollan, P = Polyurethane, N = Nylon, R = Rubber drive / load side			P	P	Р
3.2	Tyre dimensions, drive side		mm	381 / 152	381 / 152	381 / 152
3.3	Tyre dimensions, load side		mm	377 / 178	377 / 178	377 / 178
3.5	Number of wheels, load / drive side (x = driven)			2 / 1 x	2 / 1 x	2 / 1 x
5.5	DIMENSIONS			2712	2712	27.18
4.2a	Height with mast lowered	h1	mm	See table	See table	See table
4.4	Lift height	h3G+h13		See table	See table	See table
4.5	Height with mast extended	h4	mm	See table	See table	See table
4.7	Height to top of overhead guard	h6	mm	See table	See table	See table
4.8	Seat- or stand height	h7	mm	See table	See table	See table
4.11	Supplementary lift	h9	mm	1900	1900	1900
4.14a	Platform height, raised	h12	mm	See table	See table	See table
4.14a	Picking height	1112	mm	h12 + 1600	h12 + 1600	h12 + 1600
4.15	Fork height, fully lowered	h13	mm	90	90	90
4.19a	Overall length with fork carrier width 850 mm	l1	mm	3650 - 3740 - 3840	3650 - 3740 - 3840	3740 - 3840
4.17a	Overall length with fork carrier width 580 mm	l1	mm	3515 - 3605 - 3705	3515 - 3605 - 3705	3605 - 3705
4.170	Support boom length (standard)	M1S	mm	460 - 550 - 650	460 - 550 - 650	550 - 650
4.21	Overall width (steps 50 mm)	b1	mm	1200 - 1700	1600 - 1900	1200 - 1700
4.22a	Fork dimensions (thickness, width)	s/e	mm	40 / 120	40 / 120	40 / 120
4.22b	Fork dimensions (lenght)	I	mm	800 - 1300	800 - 1300	800 - 1300
4.25	Width across forks (fork carrier width 580/850 mm)	b5	mm	530 / 505 - 795	530 / 505 - 795	240 - 795
4.32	Ground clearance at center of wheelbase, (forks lowered)	m2	mm	40	40	40
4.33a	Working aisle width (Ast) with 1000 x 1200 mm pallets, load crosswise	Ast	mm	See table	See table	See table
4.34a	Working aisle width (Ast) with 800 x 1200 mm pallets, load lengthwise	Ast	mm	See table	See table	See table
4.35	Turning radius	Wa	mm	2445	2445	2445
4.00	PERFORMANCE					
5.1	Travel speed, with / without load		km/h	12.0 / 12.0	12.0 / 12.0	12.0 / 12.0
5.2	Lifting speed, with / without load		m/s	0.48 / 0.52 1)	0.42 / 0.45	0.42 / 0.50 1)
5.3	Lowering speed, with / without load		m/s	0.45 / 0.45	0.45 / 0.45	0.45 / 0.45
5.4	Reach speed laden/unladen (adjustable)		m/s	up to 0.45	up to 0.45	0.20 / 0.20
5.10	Service brakes (mechanical / hydraulic / electric / pneumatic)		, 0	Electric	Electric	Electric
5.10	ELECTRIC MOTORS					
6.1	Drive motor		kW	7.0	7.0	7.0
6.2	Lift motor		kW	21.0 1)	32.0	21.0 1)
6.4	Battery voltage/capacity at 5-hour discharge		V/Ah	80 / 775 <sup>3)</sup>	80 / 775 <sup>3)</sup>	80 / 775 <sup>3)</sup>
6.5	Battery weight		kg	1862	1862	1862
0.0	MISCELLANEOUS		.5			
8.1	Type of drive control			Stepless	Stepless	Stepless



<sup>2)</sup> Also available in 80 volt



# **VNA TRUCKS**

1.5 – 2.0 tonnes



VNT15XL

<sup>3)</sup> Other capacities on request

### MAST PERFORMANCE AND CAPACITY



#### Build and lift heights of duplex lift mast with swivel fork, supplementary lift 1900 mm or 2300 mm (optional) VNT11 - VNT1//

					VNT11 - VNT13	VNT14/ VNT15	VNT15XL	VNT20
Total lift height with 1900 mm suppl. lift	Total lift height with 2300 mm suppl. lift	Cabin lift height	Raised platform height	Extended height cabin**	Closed height 2-stage mast*	Closed height 2-stage mast*	Closed height 2-stage mast	Closed height 2-stage mast***
h3G+h13 mm	h3G+h13 mm	h3+h13 mm	h12 mm	h6 mm	h1 mm	h1 mm	h1 mm	h1 mm
4400	4800	2500	2820	5020	2495	-	-	-
4900	5300	3000	3320	5520	2745	-	-	-
5400	5800	3500	3820	6020	2995	2920	-	3170
5900	6300	4000	4320	6520	3245	3170	-	3420
6400	6800	4500	4820	7020	3495	3420	-	3670
6,900	7300	5000	5320	7520	3745	3670	-	3920
7,400	7800	5500	5820	8020	3995	3920	-	4170
7900	8300	6000	6320	8520	4245	4170	-	4420
8400	8800	6500	6820	9,020	4495	4420	-	4670
8900	9300	7000	7320	9520	4745	4670	-	4920
9400	9800	7500	7820	10020	4995	4920	-	5170
9900	10300	8000	8320	10520	5245	5170	-	5420
10400	10800	8500	8820	11020	-	5420	-	5670
10900	11300	9000	9320	11520	-	5670	-	5920
11400	11800	9500	9820	12020	-	5920	-	6170
11900	12300	10000	10320	12520	-	6170	-	6420
12400	12800	10500	10820	13020	-	6420	-	6670
12,900	13300	11000	11320	13520	-	6670	-	6920
13400	13800	11500	11820	14020	-	6920	-	7170
13900	14300	12000	12320	14520	-	7170	7420	-
14400	14800	12500	12820	15020	-	-	7670	-
14900	15300	13000	13320	15520	-	-	7920	-
15400	15800	13500	13820	16020	-	-	8170	
15900	16300	14000	14320	16520	-	-	8420	

<sup>\*</sup>VNT11 maximum closed height 4745 mm; \*NVT14 maximum closed height 6170 mm; other closed/lift heights on request.

#### Build and lift heights of triplex lift mast with swivel fork, supplementary lift 1900 mm or 2300 mm (optional) VNT11 - VNT1//

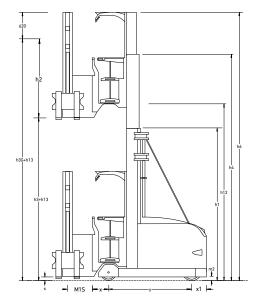
					VNT11 - VNT13	VNT15	VNT15XL
Total lift height with 1900 mm suppl. lift	Total lift height with 2300 mm suppl. lift	Cabin lift height	Raised platform height	Extended height cabin**	Closed height 3-stage mast*	Closed height 3-stage mast*	Closed height 3-stage mast
h3G+h13 mm	h3G+h13 mm	h3+h13 mm	h12 mm	h6 mm	h1 mm	h1 mm	h1 mm
5650	6050	3750	4070	6270	2495	-	-
6400	6800	4500	4820	7020	2745	-	-
7150	7550	5250	5570	7770	2995	2920	-
7900	8300	6000	6320	8520	3245	3170	-
8650	9050	6750	7070	9270	3495	3420	-
9400	9800	7500	7820	10020	3745	3670	-
10150	10550	8250	8570	10770	3995	3920	-
10900	11300	9000	9320	11520	-	4170	-
11650	12050	9750	10070	12270	-	4420	-
12400	12800	10500	10820	13020	-	4670	4920
13150	13550	11250	11570	13770	-	4920	5170
13900	14300	12000	12320	14520	-	5170	5420
14650	15050	12750	13070	15270	-	5420	5670
15400	15800	13500	13820	16020	-	-	5920
16150	16550	14250	14570	16770	-	-	6170

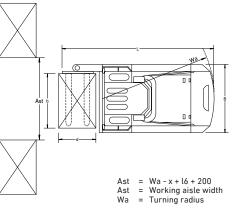
\*VNT11 maximum closed height 3495 mm; \*\*extended height with 2300 mm suppl. lift + 400 mm; other closed/lift heights on request. \*\*Overall length with triplex mast: VNT11/12/13 is 35 mm longer; VNT14/15 is 125 mm longer; VNT14/15 is 125 mm longer; VNT14 closed height > 4170 mm same length as VNT15.

### Aisle width depending on load / pallet dimensions

	LOAD DIM	IENSIONS		VNT11	VNT12/ VNT13	VNT14	VNT15/ VNT20
Depth	Width	Distance between loads**	Boom length	Transfer aisle width*	Transfer aisle width*	Transfer aisle width*	Transfer aisle width*
mm	mm	Ast mm	M1S mm	mm	mm	mm	mm
1240	835	1700	460	3480	3530	3595	3820
1200	800	1650	460	3460	3510	3575	3800
1200	1000	1650	550	3540	3600	3655	3890
1200	1200	1650	650	3630	3690	3745	3980
1000	800	1450	460	3380	3440	3495	3730
1000	1000	1450	550	3460	3520	3585	3820
1000	1200	1450	650	3560	3610	3675	3910
800	800	1400	460	3360	3420	3485	3710
800	1000	1400	550	3450	3500	3565	3800
800	1200	1400	650	3540	3600	3655	3900
835	1240	1400	650	3540	3600	3655	3900

<sup>\*</sup>Transfer aisle width without load and 580 mm fork carriage width, with mechanical guidance + 300 mm, with wire guidance + 800 mm recommended.





<sup>\*\*</sup>Extended height with 2300 mm suppl. lift + 600 mm;

<sup>\*\*\*</sup>VNT20 reduced total lift heights, supplementary lift = 1500 mm; other heights on request.

Aisle width for mechanical guidance and duplex mast; reduced truck lengths on request. \*\* NVT20 + 50 mm.

### **STANDARD EQUIPMENT & OPTIONS**

= Standard = Option	VNT11	VNT12	VNT13	VNT14	VNT15	VNT15XL	VNT20
SENERAL SENERAL							
Overhead guard with 4 LED spot	•	•	•	•	•	•	•
Mirrors							
Emergency rope						•	
Control panel with ball handle bar						•	
ligher side shift speed	•						
CHASSIS							
Special paint, change of one colour (Standard RAL)	•	•	•	•	•	•	•
extended or shortened chassis							
win/dual load wheels, minimum chassis width 1450 mm		•	•		•	•	
/NT14 with VNT15 chassis, battery up to 5 PzS 700/775 Ah							
/NT15 with chassis for battery 6 PzS 840/930 Ah, special drive wheel			•	•			
Rail guidance for standard profile, minimum 80 mm profile height							
Rail guidance, minimum 38 mm profile height	•		•			•	
Side quide rollers antistatic							
Additional side guide roller in the centre of truck (3 rollers on each side)							
nductive wire guidance 6.25 kHz +/- 30 Hz, 78 mA					•		
ine driver for max 1200 m wire, 6.25 kHz			•		•		
MAST							
Fork carriage width 850 mm	•	•	•	•	•	•	•
Fork carriage width 1150 mm	•	•	•	•	•	•	
Head centre distance 700 mm (less capacity)							
Head centre distance 750/800 mm (less capacity)		•	•		•	•	
Shorten mast, special closed heights							
Full fork carriage for swivel fork 320, 850 mm for distance across forks 240 - 795 mm			•				
Hydraulic fork adjustment, 500 - 800 mm, integrated, width of fork carriage 1080 mm							
Side shifter +/- 100 mm	•	•	•	•	•	•	
elescopic fork, width 1200 mm, supplementary lift 650 mm	•	•	•	•		•	
elescopic fork, width 1200 mm, supplementary lift > 650 mm							
elescopic fork, width 1200 mm, supplementary lift > 650 mm, profiles in front of the load, max	_	_	_	_	_	_	
000 kg, no cold store					•		
elescopic forks, lowered height 190 mm, max capacity 1000 kg	•	•	•	•	•	•	•
Supplementary lift height 1700 mm with swivel fork type MSG 320							
Supplementary lift height 2100 or 2300 mm with swivel fork type MSG 320							
/NT15 with swivel fork type MSG 120, supplementary lift 1500 mm							
NT15 with swivel fork type MSG 120, supplementary the 1500 mm (NT15 with swivel fork type MSG 120, guidance at overhead guard, supplementary lift 1500 mm							
ABIN							
Control panel with rotary switches	•	•	•	•	•	•	•
Control panel with single lever							
Control panel with multifunction lever							
Tilting panel for order picking (only possible with ball handle bar or rotary switch)							
Spilt control panel at the back, beside the seat, including armrests							
Multicheck with PIN-code access, 10 different codes, hour counter for week and day	-						-
nutricineta with a fix code access, to uniterent codes, nour counter for week dild udy							
2 or 24 volt connection with separate DC converter							



# **VNA TRUCKS**

1.1 – 2.0 tonnes



Overhead guard with 4 LED spot



Control panel with ball handle bar



Telescopic fork

### **STANDARD EQUIPMENT & OPTIONS**

Standard Option	VNT11	VNT12	VNT13	VNT14	VNT15	VNT15XL	VNT20
Armrests, adjustable	•		•	•	•	•	•
Heated seat	•	•	•	•	•	•	•
Air suspension seat							
Swivel seat		•	•	•	•	•	
2 additional LED working lights at both sides of the overhead guard	•		•		•	•	
2 powerful LED lighting strips at left and right side of overhead guard	•	•	•	•	•	•	
Flashing light at the mast	•		•		•		
Blue spot at the mast to the rear, functioning when travelling backwards	•	•	•	•	•	•	•
Simultaneous lifting of main and supplementary lift	•	•	•		•		
Clipboard DIN A4 in the cabin	•		•	•	•	•	
Clipboard DIN A4 at universal fastening rail	•	•	•	•	•	•	
Height level positioning system (10 levels) with indicator, for cabin lift (not together with							
PIN-code system)							
Overload indicator	•	•	•	•	•	•	
Digital scale, +/- 25 kg, measurement by hydraulic pressure of supplementary lift mast	•			•	•	•	
Fan in cabin							
Swivel /tilting side gates, specially for order picking	•	•	•	•	•		
Tray for universal fastening rail							
Acoustic signal when driving backwards	•	•	•			•	
Speed control unit GSG2 for linear driving speeds depending on lift height, programmable	•	•	•	•	•	•	•
lift stop above 500 mm							
Windscreen removable	•						
Makrolon screen on the overhead guard	•						
Makrolon window in front of the control panel (only for EK 1500 with swivel fork type 120)							
Makrolon cabin, windscreen removable	•			•			
Cabin heating	•		•	•			
INTERLOCKS							
Slow down at the end of aisle, without stop (system CAT)	•		•				
Slow down and stop at the end of aisle (system CAT)	•	•	•	•	•	•	•
Magnets per aisle	•						
Electrical drive and lift cut-out with overriding switch							
Electrical drive and lift cut-out with overriding switch outside the aisle	•						
Electrical reach cut-out for swivel head MSG 320	•				•		
Zone-dependent interlocks	•						
Driving outside the guidance up to maximum lift height with override switch, 2.5 km/h,	•	•	•	•	•	•	•
drive wheel in straight position							
BATTERY							
Battery frame additional for fast and easy battery change with counterbalance truck	•	•	•	•	•	•	•
Battery rollers in truck 48 V 6 PzS/80 V 3 PzS	•		•			•	
Battery roller station for 1 battery 48 V 6 PzS/80 V 3 PzS for fixing on floor	•	•	•	•	•	•	•
Battery Rollers in truck 80 V 5 PzS	•	•	•			•	
Battery Roller Station for 1 battery 80 V 5 PzS for fixing on floor	•	•	•	•	•	•	•
Mobile winch for battery change for fixing at the chassis (extra price €531 per truck)	•	•	•		•	•	
Battery cable for battery changing	•	•	•	•	•	•	•
COLD STORE							
Cold store application, without cabin	•	•	•	•	•	•	
Cabin for cold store applications	•	•	•	•	•	•	•
Inductive wire guidance 6.25 kHz +/- 30 Hz, 78 mA +/- 15%, Zapi	•	•	•	•	•	•	•
Lifting jack for relieving the driving wheel when battery is loading	•	•	•	•	•	•	
48/80 volt supply for the night (converter not for cold store area, without cable)	•	•	•	•	•	•	•
Telescopic forks for cold store application	•	•	•	•	•	•	•
SAFETY							
Preparation for installing personal safety system with laser scanner	•	•	•	•	•	•	•
Personal safety system with 2 laser scanner, SSZ (including preparation)							



1.1 – 2.0 tonnes



Dual load wheels



Spilt control panel, including arm-



Fan in cabin

# WHEN RELIABILITY IS EVERYTHING...



Built from the ground up with narrow aisles in mind, the ELEViA range is the last word in small-space productivity.

In tight spaces our VNA trucks thrive. Whether picking or stacking, their high performance and robust build never comes up short.

Like any product bearing the "MITSUBISHI" name our materials handling equipment benefits from the tremendous heritage, huge resources and cutting-edge technology of one of the world's largest corporations - Mitsubishi **Heavy Industries Group.** 

Engineering spacecraft, jet planes, power plants and more, MHI specialises in those technologies where performance, dependability and superiority decide your success or failure...

So when we promise you quality, reliability and value for money, you know it's a guarantee we have the power to deliver.

That's why every model in our awardwinning and comprehensive range of lift trucks and warehouse equipment is built to a high specification – to ensure it keeps working for you. Day after day. Year after year. Whatever the job. Whatever the conditions.

#### YOU'LL NEVER WORK ALONE

As your local authorised dealer, we are here to keep your trucks working - through our extensive experience, our technical excellence and our commitment to customer care.

We are your local experts, backed by efficient channels to the entire organisation of Mitsubishi Forklift Trucks.


No matter where you are, we are close by with the capability to meet your needs.

Discover how Mitsubishi Forklift Trucks give you more from your local authorised dealer or when you visit our website www.mitforklift.com

Performance specifications may vary depending on standard manufacturing tolerances, vehicle condition, types of tyres, floor or surface conditions, applications or operating environment. Trucks may be shown with nonstandard options. Specific performance requirements and locally available configurations should be discussed with your distributor of Mitsubishi forklift trucks. We follow a policy of continual product improvement. For this reason, some materials, options and specifications could change without notice.

mitforklift@mcfe.nl

CESM2012 (04/20) © 2020 MLE













Tel: +31 (0)36 5494 411

**RULE THE AISLES** 











